XiCato



XFL Flexible Linear LED Full Spectrum

Xicato designs and delivers one of the broadest portfolio spot and linear light sources and electronics that enable architects, designers and building managers to create beautiful, smart spaces in which people love to live and work. With thousands of installations around the globe, Xicato continues to be a leading supplier of high quality lighting solutions. Xicato is defining the future of intelligent light sources by integrating electronics, software and connectivity. Founded in 2007, Xicato's headquarters is based in Silicon Valley and the company has offices in China, Europe and the US.

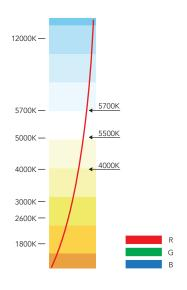


xicato.com

XFL Flexible Linear LED Full Spectrum

Features

- Unmatched performance for CRI, R9, Fidelity and Gamut
- Premium < 3 SDCM color consistency
- 120 LEDs/m
- 24V input, standard for simpler power and design
- Superior construction for higher reliability and heat management
- 10-year warranty

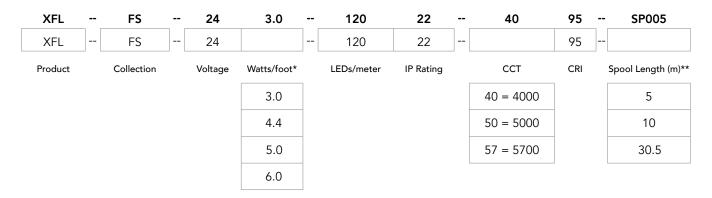


Spec Locks

Spec Locks	Gold Plated PCB	CRI	R9	Gamut	Fidelity	SDCM Steps	Max Run	Luminous Efficacy	Benefits
Full Spectrum	٢	٦	٦	٦	٦	٦	٦	٢	Promotes wellness, low blue pump Supported by Xicato Bluetooth® Mesh Control portfolio

XFL SKU Builder / Ordering Part Number

The Xicato part number is built as follows: XFL-AA-BBC.C-DDDEE-FFGG-HHHHH



* 1 Watt/foot = 3.28 Watts/meter

** 5m Spool Length = 16.4feet



Specifications

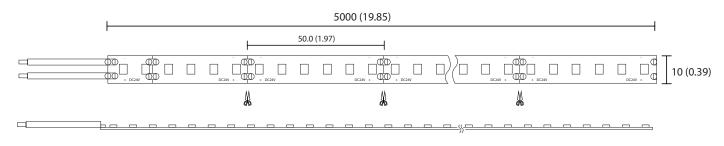
Common properties across all SKUs

Color	Beam Angle	CRI	Voltage	IP Rating	Minimum Cuttable Length	LEDs/m	Profile		dard Spool ngth m (ft)	Operating Temperature	Storage Temperature
W	120°	95	24VDC	22	50mm (1.97")	120	10mm (0.39")	1	5 (16.4) 0 (32.8) 0.5 (98.4)	-20°C to 60°C	-20~ +70°C
	Мос	lel No.		ССТ	Efficacy	(lm/W)	Flux lm/ft (In	n/m)	Watts/m (W/	/ft) Max	: Run Length m (ft)
>	KFL-FS-243	3.0-1202	2-4095	4000	76	,	228 (750))			
>	KFL-FS-243	3.0-1202	2-5095	5000	77		231 (758)		9.84 (3)		11 (36.1)
>	KFL-FS-243	3.0-1202	2-5795	5700	77		233 (765)				
>	KFL-FS-244	4.4-1202	2-4095	4000	72		318 (1046)			
>	KFL-FS-244	4.4-1202	2-5095	5000	73	}	322 (1058	5)	14.43 (4.4)		8 (26.2)
>	KFL-FS-244	4.4-1202	2-5795	5700	74	-	327 (1076)			
>	XFL-FS-245.0-12022-4095		4000	70)	353 (1161)				6.5 (21.3)	
>	XFL-FS-245.0-12022-5095		5000	71		358 (1176)		16.4 (5)			
>	XFL-FS-245.0-12022-5795		5700	72		363 (1191)					
>	XFL-FS-246.0-12022-4095 4000		68	68		412 (1352)					
>	KFL-FS-246	5.0-1202	2-5095	5000	67		402 (1321)	19.68 (6)		5 (16.4)
>	KFL-FS-246	5.0-1202	2-5795	5700	67		405 (1330))			

Note:

- 1. Test environment temperature : 25±2°C.
- 2. Values above represent typical performance.
- 3. Luminous flux is tested at each CCT.
- 4. Luminous efficiency is a measured value.
- 5. Max run length is in reference to a single feed.
- 6. Max run length refers to operating length at UL class II @100W, 24V.
- 7. The luminous flux and power are listed within $\pm 10\%$.

Profile Drawing



Units: mm (inches) Note: Tolerance ± 0.5 mm

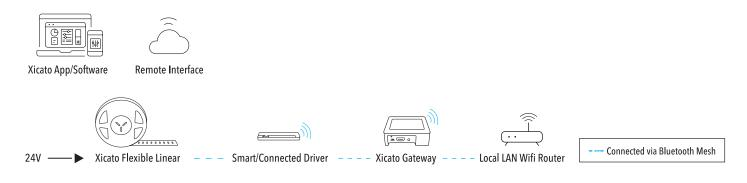


Max Bending Radius: Rmin = 20mm



Xicato Controls and Integration

The XFL Portfolio is part of Xicato's comprehensive end-to-end systems, energizing environments through brilliant lighting and Smart Controls.



Connectors

For a complete list of connectors, please visit xicato.com/xfl.

Aluminum Channels

For a complete list of commonly used profiles with this product, please visit xicato.com/xfl.

Installation

Affix with 3M self adhesive tape. 3M tape is included with XFL.

Visit xicato.com/support to download XFL Flexible Linear LED Installation Instructions for Dry Location Linear Lighting.



Warning

- 1. This product should be installed and serviced in accordance with local and national electrical code regulations by a qualified, licensed electrician. If you are unclear as to how to install and wire this product, contact a qualified professional.
- 2. Tape light should only be powered by a UL Listed Class 2 DC 24V power supply.
- 3. Always disconnect the power supply before cutting or connecting tape light. Never attempt any work before shutting off the electricity.
- 4. Do not exceed maximum tape light run length. Series connections must be within the maximum run length.
- 5. LED tape light is designed to be cut at designated cut points only. Cutting anywhere other than the cut points will result in damage to the tape light.
- 6. Do not stare directly into LED lights when illuminated.
- 7. Do not power LED tape while coiled on reel.
- 8. Adhere tape to a clean, dry mounting surface free of oils, silicones and dirt particles. If surface is electrically conductive, isolation between soldering points and mounting surface is necessary.
- 9. Do not install LED tape in a location with direct exposure to the sun or where the ambient temperature is outside the listed temperature range of the product.
- 10. Prior to installation, verify all components (LED tape, driver, control, & accessories) are compatible. Configure and pretest your LED system prior to installation to ensure all components are operating correctly.
- 11. Unused product should be properly placed and stored in an anti static bag
- 12. Failure to follow safety warnings, and installation instructions will void the warranty for this product.

Customer Acknowledgment

Xicato, Inc. stands behind its products when they are used in accordance with our specifications. When purchasing Xicato products, the customer agrees and acknowledges that design, configuration and installation are complex processes not managed by Xicato, and minor changes or errors in layout and infield adjustments may have a significant impact. Choosing correct components is critical. Xicato will work with the original purchaser to make product selections to the extent of the limited information that the customer provides, but Xicato cannot design a system that anticipates all unknown factors. For this reason, our Warranty does not cover problems caused by improper design, configuration or installation issues. Xicato strongly recommends that licensed professionals be used in the design and installation of any lighting systems with Xicato products. The specifications include important information that should be reviewed and followed.

Please read our full Terms and Conditions to understand what is covered by Xicato's official warranty.

Regulatory Information

	Safety & Handling	Warranty			
CE	IEC 62031:2008	Warranty Duration	10 year		
UL	UL 8750 Cert E499492				
	XFL-FS-24-22-X				
Туре	XFL-FS-24aa-bb22-Xcc-dd				







Xicato Global Headquarters

101 Daggett Drive San Jose, CA 95134

Contact Us

Tel: +1 866 223 8395 info@xicato.com

For the most up-to-date data sheet, please visit xicato.com/support.

2020 Xicato, Inc. Product specifications are subject to change without notice. Xicato and the Xicato stylized logo design are registered trademarks of Xicato.