

XFL RGBW 4-Channel XFL Dry Location

Xicato designs and delivers one of the broadest portfolio spot and linear light sources and electronics that enable architects, designers and building managers to create beautiful, smart spaces in which people love to live and work. With thousands of installations around the globe, Xicato continues to be a leading supplier of high quality lighting solutions. Xicato is defining the future of intelligent light sources by integrating electronics, software and connectivity. Founded in 2007, Xicato's headquarters is based in Silicon Valley and the company has offices in China, Europe and the US.

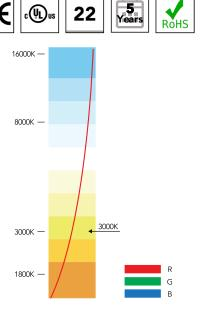




XFL Flexible Linear LED RGBW

Features

- Dynamic illumination effects with saturated colors, hues and white light
- 3000K white is CRI95
- 24V input, standard for simpler power design and selection
- Superior construction for higher reliability and heat management
- Advanced on-board circuitry for a 4-channel driver
- 5-year warranty



Spec Locks

Spec Locks	Gold Plated PCB	CRI	R9	Gamut	Fidelity	SDCM Steps	Max Run	Luminous Efficacy	Benefits
DC D\M		(a)					(a)	(a)	Superior Construction, long lifespan
RGBW		٥							Supported by Xicato Bluetooth® Mesh Control portfolio

XFL SKU Builder / Ordering Part Number

The Xicato part number is built as follows: XFL-AA-BBC.C-DDDEE-FF/GGJJ-HHHHH

XFL	_ 	RGBW	_ 	24	7.6	 192	22	 30	95	 SP005
XFL		RGBW		24		 192	22	 30	95	
Product		Collection		Voltage	Watts/foot*	LEDs/meter	IP Rating	ССТ	CRI	Spool Length (m)**
										5

10



^{* 1} Watt/foot = 7.6 Watts/meter

^{** 5}m Spool Length = 16.4 feet

Specifications

Part	Light Color	Color Temperature/ Wavelength	Typical Luminous Flux lm/m (lm/ft)	Ra	Efficacy (W/m)	Power W/m (W/ft)
	W	3000K	681 (208)	90+	88	8 (2.4)
	R	620-630nm	161 (49)		28	6 (1.8)
	G	515-530nm	368 (112)		62	6 (1.8)
XFL-RGBW-247.6-19222-3095	В	460-470nm	83 (25)		14	6 (1.8)
	RGB	10000K	566 (173)		31	17 (5.2)
	RGB+W	8000K	1148 (350)		44	25 (7.6)

Other Parameters

Part	LEDs/m	Width	Max Run Length	Min Cut Length	Working Temperature	Storage Temperature	Beam Angle	Voltage
XFL-RGBW-247.6-19222-3095	192	12mm (0.47")	3m (9.84')	62.5mm (2.46")	-20~+60°C	-20~+70°C	120°	24VDC

Note:

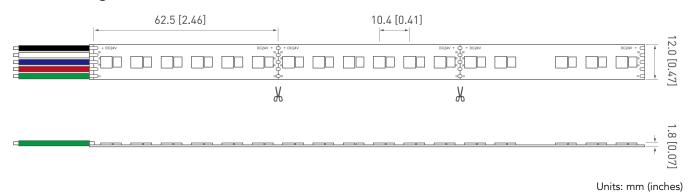
- 1. Test environment temperature : $25\pm2^{\circ}$ C.
- 2. Values above represent typical performance.
- 3. Luminous flux is for each color.
- 4. Luminous efficiency is a measured value.
- 5. Max run length is in reference to a single feed.
- 6. Max run length refers to operating length at UL class II @100W, 24V.
- 7. The luminous flux and power are listed within $\pm 10\%$.

Operating Length vs Electrical Parameters

XFL-RGBW-247.6-19222-3095	Operating Length, Single Feed (m)							
Parameters	1	2	3					
Operating Voltage (DC V)	24.0	24.0	24.0					
Total Current (A)	0.98	2.04	2.88					
Total Power (W)	23.52	48.96	69.12					
Head voltage (V)	23.86	23.82	23.78					
Tail voltage (V)	23.12	22.83	22.48					
Head Current (mA)	63.60	63.40	63.10					
Tail Current (mA)	61.20	57.10	50.90					
Head-to-tail Voltage Drop Rate(%)	3.10	4.16	5.47					
Head-to-tail Current Drop Rate(%)	3.77	9.94	19.33					



Profile Drawing



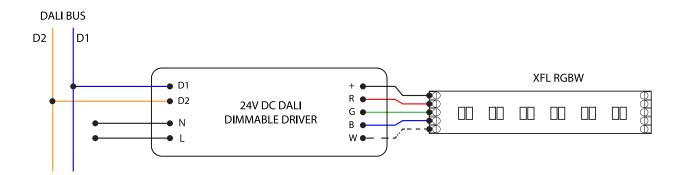


- "A" joint pad size 2.25mm
- "B" joint pad size 3mm
- "A" joints are 62.5mm apart"B" joints are 500mm apart
- 11 x "B" joints in a spool of 5m
- Cutting is advised along "A" joints, not "B" joints

Max Bending Radius: Rmin = 20mm

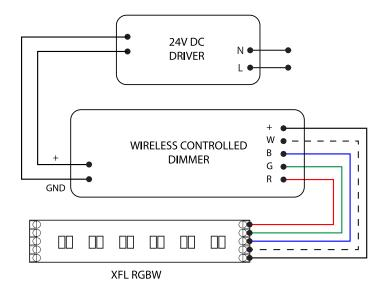


DALI Wiring Diagram

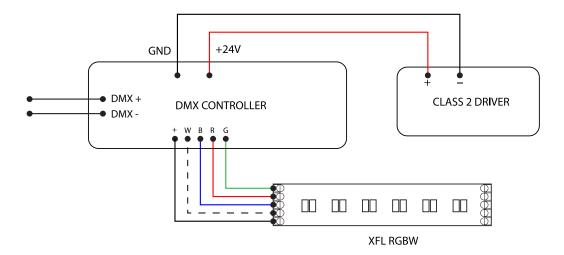




Wired + Wireless Option



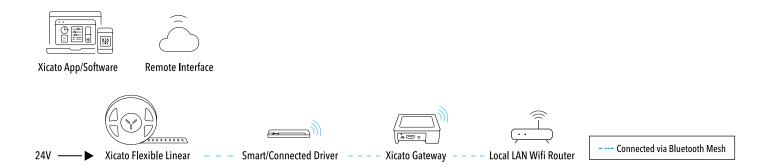
DMX Wiring Diagram





Xicato Controls and Integration

The XFL Portfolio is part of Xicato's comprehensive end-to-end systems, energizing environments through brilliant lighting and Smart Controls.



Connectors

For a complete list of connectors, please visit xicato.com/xfl.

Aluminum Channels

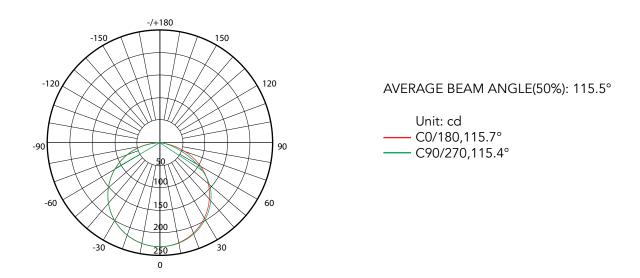
For a complete list of commonly used profiles with this product, please visit xicato.com/xfl.

Installation

Affix with 3M self adhesive tape. 3M tape is included with XFL.

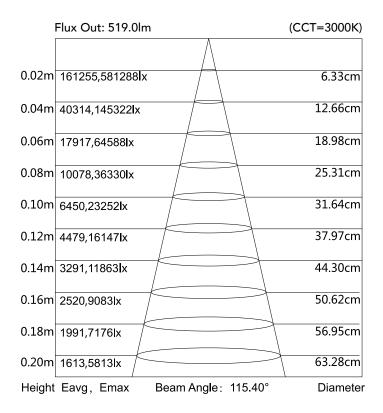
Visit xicato.com/support to download XFL Flexible Linear LED Installation Instructions for Dry Location Linear Lighting.

Polar Luminous Intensity Diagram





Illuminance Cone Diagram



Note:

The above two figures are tested with the sample at 3000K.



Warning

- 1. This product should be installed and serviced in accordance with local and national electrical code regulations by a qualified, licensed electrician. If you are unclear as to how to install and wire this product, contact a qualified professional.
- 2. Tape light should only be powered by a UL Listed Class 2 DC 24V power supply.
- 3. Always disconnect the power supply before cutting or connecting tape light. Never attempt any work before shutting off the electricity.
- 4. Do not exceed maximum tape light run length. Series connections must be within the maximum run length.
- 5. LED tape light is designed to be cut at designated cut points only. Cutting anywhere other than the cut points will result in damage to the tape light.
- 6. Do not stare directly into LED lights when illuminated.
- 7. Do not power LED tape while coiled on reel.
- 8. Adhere tape to a clean, dry mounting surface free of oils, silicones and dirt particles. If surface is electrically conductive, isolation between soldering points and mounting surface is necessary.
- 9. Do not install LED tape in a location with direct exposure to the sun or where the ambient temperature is outside the listed temperature range of the product.
- 10. Prior to installation, verify all components (LED tape, driver, control, & accessories) are compatible. Configure and pretest your LED system prior to installation to ensure all components are operating correctly.
- 11. Unused product should be properly placed and stored in an anti static bag
- 12. Failure to follow safety warnings, and installation instructions will void the warranty for this product.

Consumer Acknowledgment

Xicato, Inc. stands behind its products when they are used in accordance with our specifications. When purchasing Xicato products, the customer agrees and acknowledges that design, configuration and installation are complex processes not managed by Xicato, and minor changes or errors in layout and infield adjustments may have a significant impact. Choosing correct components is critical. Xicato will work with the original purchaser to make product selections to the extent of the limited information that the customer provides, but Xicato cannot design a system that anticipates all unknown factors. For this reason, our Warranty does not cover problems caused by improper design, configuration or installation issues. Xicato strongly recommends that licensed professionals be used in the design and installation of any lighting systems with Xicato products. The specifications include important information that should be reviewed and followed.

Please read our full Terms and Conditions to understand what is covered by Xicato's official warranty.

Regulatory Information

Electrical Safety & Handling

CE	IEC 62031:2008
UL	UL 8750 Cert E499492
Model	XFL-RGBW-24-22-X
Туре	XFL-RGBW-24aa-bb22-Xcc-dd



Warranty Duration 5 year







Xicato Global Headquarters

102 Cooper Court, Los Gatos, CA 95032 **Contact Us**

Tel: +1 866 223 8395 info@xicato.com