XiCato





XFL Flexible Linear LED Static White

Xicato designs and delivers one of the broadest portfolio spot and linear light sources and electronics that enable architects, designers and building managers to create beautiful, smart spaces in which people love to live and work. With thousands of installations around the globe, Xicato continues to be a leading supplier of high quality lighting solutions. Xicato is defining the future of intelligent light sources by integrating electronics, software and connectivity. Founded in 2007, Xicato's headquarters is based in Silicon Valley and the company has offices in China, Europe and the US.



xicato.com

XFL Flexible Linear LED Static White



Features

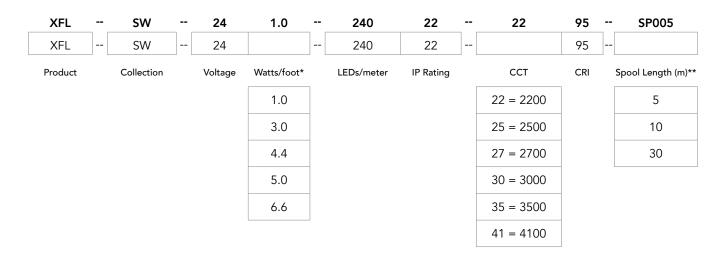
- Unmatched performance for CRI, R9, Fidelity and Gamut
- Premium \leq 2 SDCM color consistency
- High density 240 LEDs/m
- 24V input, standard for simpler power and design
- Superior construction for higher reliability and heat management
- 10-year warranty

Spec Locks

Spec Locks	Gold Plated PCB	CRI	R9	Gamut	Fidelity	SDCM Steps	Max Run	Luminous Efficacy	Benefits
Static White	٦	ⓓ	ⓓ	٦	٦	ⓓ	⊕	٦	Superior Construction, long lifespan, High concentration of LEDs/m
	Ŭ	Ŭ	U	U	Ŭ	Ŭ	Ŭ		Supported by Xicato Bluetooth® Mesh Control portfolio

XFL SKU Builder / Ordering Part Number

The Xicato part number is built as follows: XFL-AA-BBCC-DDDEE-FFGG-HHHHH



* 1 Watt/foot = 3.28 Watts/meter

** 5m Spool Length = 16.4 feet



Specifications

Common properties across all SKUs

Color	Beam Angle	CRI	Voltage	IP Rating	Minimum Cuttable Length	LEDs/m	Profile	Standard Spool Length m (ft)	Operating Temperature	Storage Temperature
W	120°	95	24VDC	22	25mm (0.98")	240	10mm (0.39")	5 (16.4) 10 (32.8) 30 (98.4)	-20°C to 60°C	-20~ +70°C

Typical Performance

Part Number	CCT (K)	Power (W/m)	Power (W/ft)	Flux (lm/m)	Flux (lm/ft)	Eff (lm/W)	Max run length (m)	Max run length (ft)
XFL-SW-241.0-24022-2295	2200	3.28	1.0	329	100	100	12	39.4
XFL-SW-241.0-24022-2595	2500	3.28	1.0	340	104	104	12	39.4
XFL-SW-241.0-24022-2795	2700	3.28	1.0	389	119	119	12	39.4
XFL-SW-241.0-24022-3095	3000	3.28	1.0	401	122	122	12	39.4
XFL-SW-241.0-24022-3595	3500	3.28	1.0	418	127	127	12	39.4
XFL-SW-241.0-24022-4195	4100	3.28	1.0	430	131	131	12	39.4
XFL-SW-243.0-24022-2295	2200	9.84	3.0	795	242	81	7.5	24.6
XFL-SW-243.0-24022-2595	2500	9.84	3.0	836	255	85	7.5	24.6
XFL-SW-243.0-24022-2795	2700	9.84	3.0	951	290	97	7.5	24.6
XFL-SW-243.0-24022-3095	3000	9.84	3.0	960	293	98	7.5	24.6
XFL-SW-243.0-24022-3595	3500	9.84	3.0	973	297	99	7.5	24.6
XFL-SW-243.0-24022-4195	4100	9.84	3.0	997	304	101	7.5	24.6
XFL-SW-244.4-24022-2295	2200	14.43	4.4	930	284	64	6.5	21.3
XFL-SW-244.4-24022-2595	2500	14.43	4.4	1030	314	71	6.5	21.3
XFL-SW-244.4-24022-2795	2700	14.43	4.4	1253	382	87	6.5	21.3
XFL-SW-244.4-24022-3095	3000	14.43	4.4	1351	412	94	6.5	21.3
XFL-SW-244.4-24022-3595	3500	14.43	4.4	1405	428	97	6.5	21.3
XFL-SW-244.4-24022-4195	4100	14.43	4.4	1522	464	105	6.5	21.3
XFL-SW-245.0-24022-2295	2200	16.40	5.0	1260	384	73	6	19.7
XFL-SW-245.0-24022-2595	2500	16.40	5.0	1346	410	77	6	19.7
XFL-SW-245.0-24022-2795	2700	16.40	5.0	1399	427	91	6	19.7
XFL-SW-245.0-24022-3095	3000	16.40	5.0	1537	469	86	6	19.7
XFL-SW-245.0-24022-3595	3500	16.40	5.0	1613	492	88	6	19.7
XFL-SW-245.0-24022-4195	4100	16.40	5.0	1687	514	96	6	19.7
XFL-SW-246.0-24022-2295	2200	19.68	6.0	1536	468	74	5	16.4
XFL-SW-246.0-24022-2595	2500	19.68	6.0	1665	508	79	5	16.4
XFL-SW-246.0-24022-2795	2700	19.68	6.0	1797	548	92	5	16.4
XFL-SW-246.0-24022-3095	3000	19.68	6.0	1812	552	88	5	16.4
XFL-SW-246.0-24022-3595	3500	19.68	6.0	1827	557	86	5	16.4
XFL-SW-246.0-24022-4195	4100	19.68	6.0	2057	627	96	5	16.4

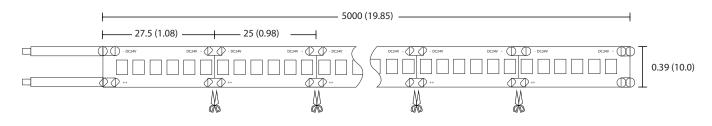
Note:

1. Test environment temperature: 25±2°C.

2. The above data represents typical values. The actual data of each single product may differ from the typical values.



Profile Drawings



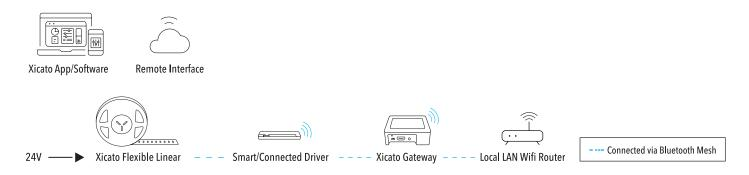
Units: mm (inches)

Max Bending Radius: Rmin = 20mm



Xicato Controls and Integration

The XFL Portfolio is part of Xicato's comprehensive end-to-end systems, energizing environments through brilliant lighting and Smart Controls.



Connectors

For a complete list of connectors, please visit xicato.com/xfl.

Aluminum Channels

For a complete list of commonly used profiles with this product, please visit xicato.com/xfl.

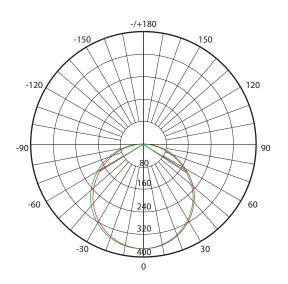
Installation

Affix with 3M self adhesive tape. 3M tape is included with XFL.

Visit xicato.com/support to download XFL Flexible Linear LED Installation Instructions for Dry Location and Wet Location Linear Lighting.



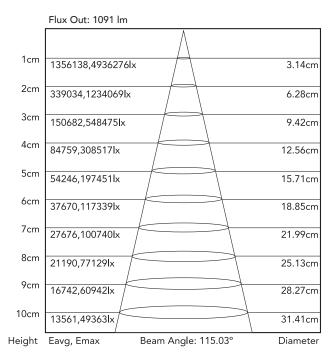
Luminous Intensity Distribution Diagram



AVERAGE BEAM ANGLE(50%): 115.2°

Unit: cd

Average Illumination



Note:

Above 2 figures generated by measuring 3000K sample.



Warning

- 1. This product should be installed and serviced in accordance with local and national electrical code regulations by a qualified, licensed electrician. If you are unclear as to how to install and wire this product, contact a qualified professional.
- 2. Tape light should only be powered by a UL Listed Class 2 DC 24V power supply.
- 3. Always disconnect the power supply before cutting or connecting tape light. Never attempt any work before shutting off the electricity.
- 4. Do not exceed maximum tape light run length. Series connections must be within the maximum run length.
- 5. LED tape light is designed to be cut at designated cut points only. Cutting anywhere other than the cut points will result in damage to the tape light.
- 6. Do not stare directly into LED lights when illuminated.
- 7. Do not power LED tape while coiled on reel.
- 8. Adhere tape to a clean, dry mounting surface free of oils, silicones and dirt particles. If surface is electrically conductive, isolation between soldering points and mounting surface is necessary.
- 9. Do not install LED tape in a location with direct exposure to the sun or where the ambient temperature is outside the listed temperature range of the product.
- 10. Prior to installation, verify all components (LED Tape, Driver, Control, & Accessories) are compatible. Configure and pretest your LED system prior to installation to ensure all components are operating correctly.
- 11. Unused product should be properly placed and stored in an anti static bag
- 12. Failure to follow safety warnings, and installation instructions will void the warranty for this product.

Consumer Acknowledgment

Xicato, Inc. stands behind its products when they are used in accordance with our specifications. When purchasing Xicato products, the customer agrees and acknowledges that design, configuration and installation is a complex process, and minor changes in layout and infield adjustments may have a significant impact. Choosing correct components is critical. Xicato will work with the original purchaser to make product selections to the extent of the limited information that the customer provides, but Xicato cannot design a system that anticipates all unknown factors. For this reason, our Warranty does not cover problems caused by improper design, configuration or installation issues. Xicato strongly recommends that licensed professionals be used in the design and installation of any lighting systems with Xicato products. The specifications include important information that should be reviewed and followed.

Please read our full Terms and Conditions to understand what is covered by Xicato's official warranty.

LED Light Source	Forward Voltage DC	Power Consumption P _{on}	Useful Flux Φ _{use}	Efficiency ຖ	SLR Energy Efficiency ^{1,2} ղ _{тм} =ղ x F _{тм}	SLR Energy Efficiency Class ³	Power Consumption 50cm-P _{on}	Useful Flux 50cm-φ _{use}	Max Allowed Power ⁴ , ⁵ 50cm-P _{onmax}	EPREL Registration Number
	V	W/m	lm/m	lm/W	lm/W		W	lm	W	
XFL-SW-241.0-24022-2295	24	3.28	329	100	109	F	1.64	165	3.92	1222658
XFL-SW-241.0-24022-2595	24	3.28	340	104	113	E	1.64	170	3.98	1222659
XFL-SW-241.0-24022-2795	24	3.28	389	119	129	E	1.64	195	4.29	1222660
XFL-SW-241.0-24022-3095	24	3.28	401	122	133	E	1.64	200	4.36	1222661
XFL-SW-241.0-24022-3595	24	3.28	418	127	139	D	1.64	209	4.46	1222662
XFL-SW-241.0-24022-4195	24	3.28	430	131	143	D	1.64	215	4.54	1222663
XFL-SW-243.0-24022-2295	24	9.84	795	81	88	F	4.92	398	6.79	1222664

SLR Ecodesign & Energy Labelling



SLR Ecodesign & Energy Labelling

LED Light Source	Forward Voltage DC	Power Consumption P _{on}	Useful Flux $\Phi_{_{use}}$	Efficiency η	SLR Energy Efficiency ^{1,2} η _{TM} =η x F _{TM}	SLR Energy Efficiency Class ³	Power Consumption 50cm-P _{on}	Useful Flux 50cm-φ _{use}	Max Allowed Power ⁴ , ⁵ 50cm-P _{onmax}	EPREL Registration Number
	V	W/m	lm/m	lm/W	lm/W		W	lm	W	
XFL-SW-243.0-24022-2595	24	9.84	836	85	92	F	4.92	418	7.04	1222665
XFL-SW-243.0-24022-2795	24	9.84	951	97	105	F	4.92	475	7.75	1222666
XFL-SW-243.0-24022-3095	24	9.84	960	98	106	F	4.92	480	7.8	1222667
XFL-SW-243.0-24022-3595	24	9.84	973	99	108	F	4.92	487	7.89	1222668
XFL-SW-243.0-24022-4195	24	9.84	997	101	110	E	4.92	499	8.04	1222669
XFL-SW-244.4-24022-2295	24	14.43	930	64	70	G	7.22	465	7.62	1222670
XFL-SW-244.4-24022-2595	24	14.43	1030	71	78	G	7.22	515	8.24	1222671
XFL-SW-244.4-24022-2795	24	14.43	1253	87	95	F	7.22	627	9.61	1222672
XFL-SW-244.4-24022-3095	24	14.43	1351	94	102	F	7.22	676	10.22	1222673
XFL-SW-244.4-24022-3595	24	14.43	1405	97	106	F	7.22	702	10.55	1222674
XFL-SW-244.4-24022-4195	24	14.43	1522	106	115	E	7.22	761	11.27	1222675
XFL-SW-245.0-24022-2295	24	16.4	1260	77	84	G	8.2	630	9.66	1222676
XFL-SW-245.0-24022-2595	24	16.4	1346	82	89	F	8.2	673	10.18	1222677
XFL-SW-245.0-24022-2795	24	16.4	1399	85	93	F	8.2	700	10.51	1222678
XFL-SW-245.0-24022-3095	24	16.4	1537	94	102	F	8.2	769	11.36	1222679
XFL-SW-245.0-24022-3595	24	16.4	1613	98	107	F	8.2	806	11.83	1222680
XFL-SW-245.0-24022-4195	24	16.4	1687	103	112	E	8.2	844	12.29	1222681
XFL-SW-246.0-24022-2295	24	19.68	1536	78	85	F	9.84	768	11.36	1222682
XFL-SW-246.0-24022-2595	24	19.68	1665	85	92	F	9.84	833	12.16	1222683
XFL-SW-246.0-24022-2795	24	19.68	1797	91	99	F	9.84	898	12.96	1222684
XFL-SW-246.0-24022-3095	24	19.68	1812	92	100	F	9.84	906	13.06	1222685
XFL-SW-246.0-24022-3595	24	19.68	1827	93	101	F	9.84	913	13.15	1222686
XFL-SW-246.0-24022-4195	24	19.68	2057	105	114	E	9.84	1029	14.57	1222687

Note:

1. Per Annex I, item 2 of Directive 2009/125/EC, XFL SW with beam angle 115° and >80% flux inside a 120° cone is considered DLS.

2. All XFLs are also NMLS and operate on 24V DC power. F_{TM} for DLS, NMLS is 1.089 per Annex II, Table 2, of Energy Label regulation

3. Per Annex II, Table 1, of Energy Label regulation

4. Per Annex II, item 1a, of Directive 2009/125/EC, $P_{onmax} = C \times (L + \varphi_{use} / (F \times \eta)) \times R$

5. Per Annex IV of Directive 2009/125/EC, product verification of scalable linear light sources is at 50cm or closest scalable length

Regulatory Information

Electr	ical Safety & Handling	Warranty		Energy Efficiency & Performance			
CE	IEC 62031:2008	Warranty Duration	10 year	CEC Title 24	JA8.5 (JA8-2019)		
UL	UL 8750			Models	FS, HD, SW, US		







Xicato Global Headquarters

102 Cooper Court, Los Gatos, CA 95032

Contact Us

Tel: +1 866 223 8395 info@xicato.com

For the most up-to-date data sheet, please visit xicato.com/support.

2022 Xicato, Inc. Product specifications are subject to change without notice. Xicato and the Xicato stylized logo design are registered trademarks of Xicato.