

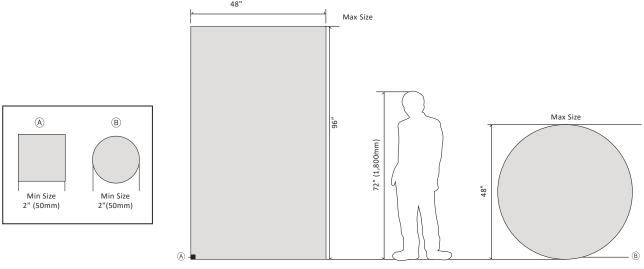


102 Cooper Court Los Gatos, CA 95032 Office (866) 223-8395 www.xicato.com

XLP XICATO LIGHT GUIDE PANEL Panels are Custom Made to Size

| | | Electrical | | | | | |
|-----------------------|--|----------------------------|-------------------------|---|-----------------------|------------------------------|--|
| Input Voltage | 24V DC | | | | | | |
| Power Consumption | 1.0 Watts/ft (Low Output | 3.7 Watts | tts/ft (Standard) 5.0 V | | | tts/ft (High Output) | |
| Wire Size | 18-22 AWG wire, 5', 10' cord with barrel connectors, custom lengths available | | | | | | |
| Wiring | Each panel connects directly to class 2 power unit. Do not wire in series. | | | | | | |
| Connector | 2.1 x 5.5mm barrel plug with 60" or 120" cable. Custom connectors, bare leads Optional | | | | | | |
| Certification | UL Listed (#E523046) | | | | | | |
| | | Physical | | | | | |
| Color Temperature | 2700K, 3000K, 3500K, 4000K, 5000K, 6000K, 6500k (custom options available upon request minimums may apply) | | | | | | |
| Mounting | Surface mount with screws, Z-clips, U-channel, standoffs | | | | | | |
| Operating Temperature | - 30 °C (- 22 °F) ~ + 48 °C (+ 120 °F) | | | | | | |
| Environment | Dry location only (Standard) | | | Wet location (Custom) | | | |
| Dimensions | Min - 5/16" x 2" x 2" Max - 5/16" x 48" x 96" (made to size, call for sizes outside this range) | | | | | | |
| Warranty | 5 Years | | | | | | |
| Weight | 2lbs / sq.ft | | | | | | |
| | Plu | g-In Power Ad | apto | rs | | | |
| Power Adaptors | 24V DC, 4A, 96W, UL listed - class 2 | | | | | | |
| Splitter Cables | SC-2 2 way splitter cable | SC-4 4 way splitter cab | | SC-5 5 way splitte | er cable | SC-8 8 way splitter cable | |
| | Hard | wire Power A | dapt | ors | | | |
| Power Adaptors | 24V 60W, 96W Class 2 single output options with screw terminal connection | | | 24V, 96W-288W UL Listed Class 2 junction box LED drivers with 1-3 outputs, Non-dimming, 4 in 1 and 5 in 1 dimming options available | | | |
| Dimming | Recommended quality 0-10V dimming drivers for best performance | | | | | | |
| | ' | | | | | | |
| | Very Warm Warm White | Neut 4000 | ral White | | aylight White 100K | Cool White 6000K | |

Max Size & Min Size: Custom Made to Size and Luminous Flux Depends on Total Panel Size



XLP can be made from min. $2" \times 2"$ to max. $48" \times 96"$

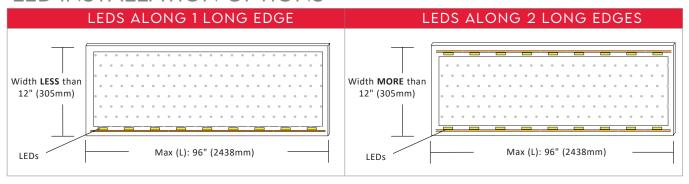


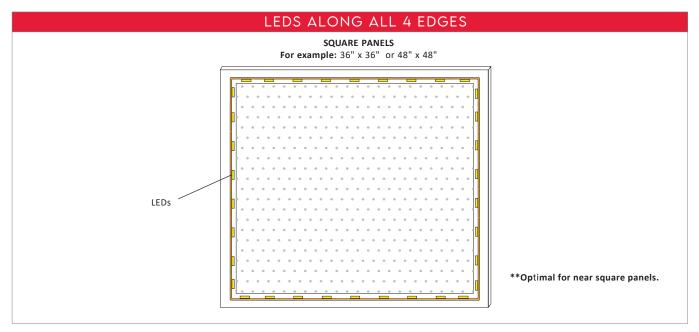


102 Cooper Court Los Gatos, CA 95032 Office (866) 223-8395 www.xicato.com

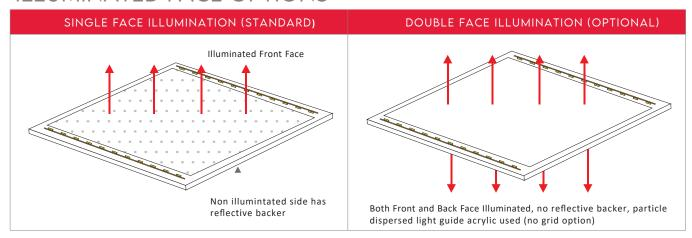
XLP XICATO LIGHT GUIDE PANEL

LED INSTALLATION OPTIONS





ILLUMINATED FACE OPTIONS



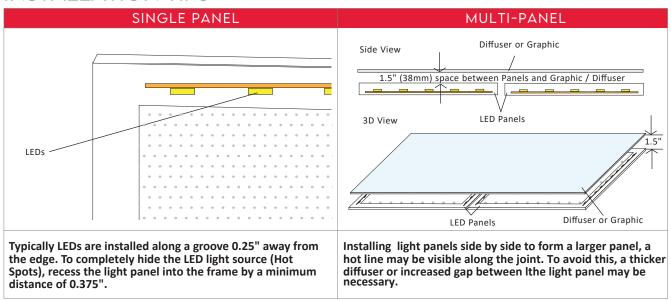




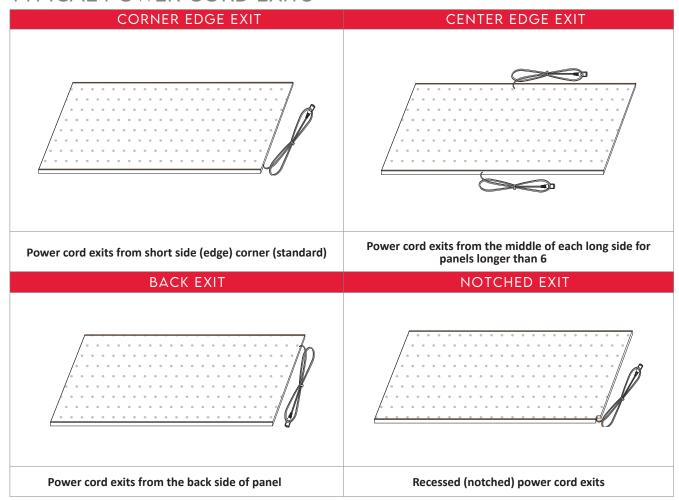
102 Cooper Court Los Gatos, CA 95032 Office (866) 223-8395 www.xicato.com

XLP XICATO LIGHT GUIDE PANEL

INSTALLATION TIPS



TYPICAL POWER CORD EXITS



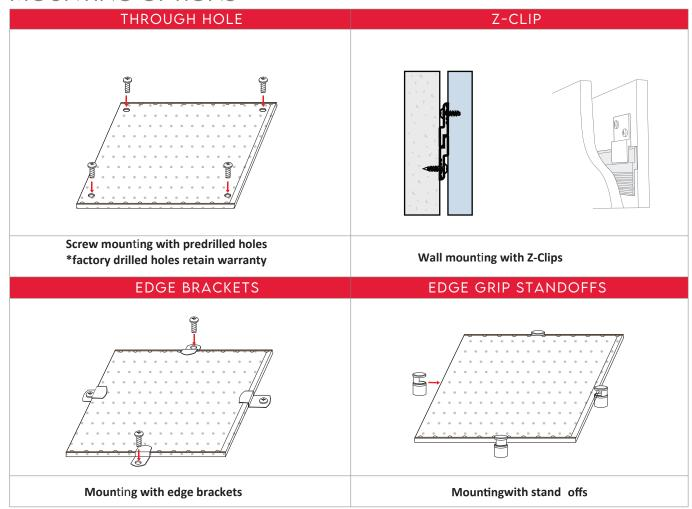




102 Cooper Court Los Gatos, CA 95032 Office (866) 223-8395 www.xicato.com

XLP XICATO LIGHT GUIDE PANEL

MOUNTING OPTIONS



INSTALLATION GUIDELINES:

- Light panels may be installed horizontal on flat surfaces with minimal fasteners as long as the product is fully supported.
- Diffusion materials such as glass, stone or plastics may be installed directly on top of the front face of the Light panel.
- -Never use adhesives on the back side of the light panel. The back surface is not designed to hold any load. Damage caused by improper use will not be covered under warranty.
- -Due to the custom nature of the product standard mounting hardware is not provided. The mounting options outlined are for reference only. Contact us for guidance if you are unsure about your mounting solution.
- -When mounting on a vertical surface make sure that your hardware can support the full load of the material. The light panel weighs approximately 2 lbs per s/f.
- Large panels need to be kept vertical or supported when handling. Do not allow the panel to bend during installation. This may dislodge and damage the LEDs. Team lift is recommended.
- -It is not recommended to cut or drill the panel on location. Aside from potential damage to the LEDs, debris can easily be introduced between the reflective backer and the light guide panel. This debris may be visible and cause an undesireable look after installation. Damage from onsite fabrication will not be covered under warranty.
- -When storing the product, ensure that it is kept flat at all times. If it is stored leaning or on an uneven surface the panel may warp and cause for a difficult installation.

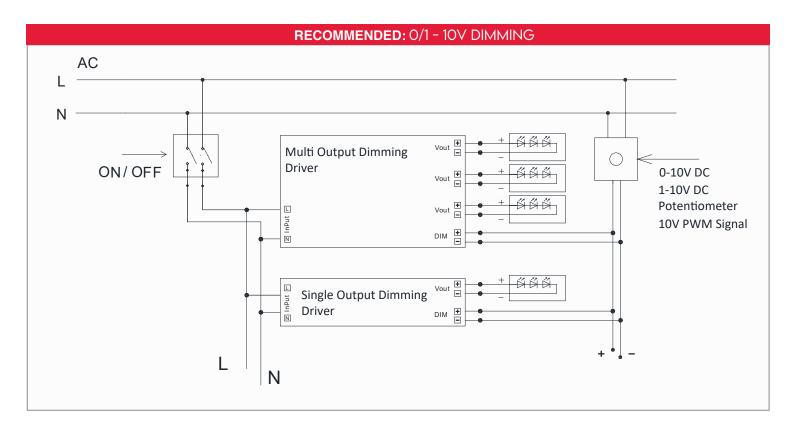


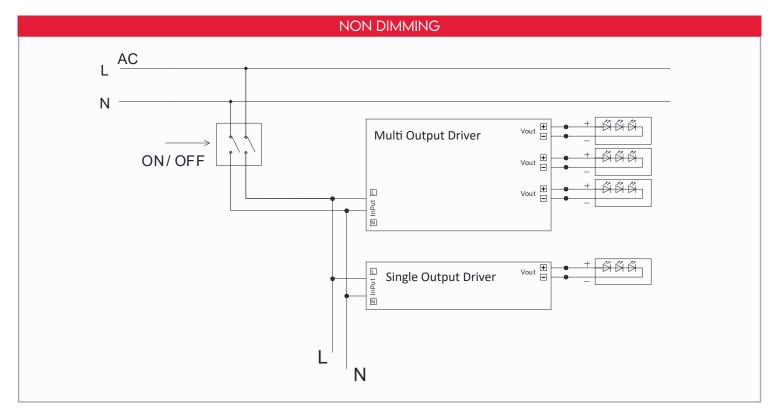




102 Cooper Court Los Gatos, CA 95032 Office (866) 223-8395 www.xicato.com

XLP XICATO LIGHT GUIDE PANEL





XLP Specification sheet